




Republic of the Philippines

Department of Education

Regional Office IX, Zamboanga Peninsula





English

Quarter 3 — Module 4:
Text Types According to Purpose and Features:
Time Order



Na	am	e of	Lea	rne	r:

Grade & Section:

Name of School:

English – Grade 5 Alternative Delivery Mode Quarter 3 – Module 4: Distinguish text types according to purpose and features: Time Order

First Edition, 2020

Republic Act 8293, section 176 states that: No copyright shall subsist in any work of the Government of the Philippines. However, prior approval of the government agency or office wherein the work is created shall be necessary for the exploitation of such work for a profit. Such agency or office may, among other things, impose as a condition the payment of royalties.

Borrowed materials (i.e., songs, stories, poems, pictures, photos, brand names, trademarks, etc.) included in this module are owned by their respective copyright holders. Every effort has been exerted to locate and seek permission to use these materials from their respective copyright owners. The publisher and authors do not represent nor claim ownership over them.

Published by the Department of Education Secretary: Leonor Magtolis Briones

Undersecretary: Diosdado M. San Antonio

Development Team of the Module

Writer: Ellaine E. Laurente Editor: Arlene M. Tan

Reviewer: Valeriafides G. Corteza, PhD

Layout Artists: Jufe C. Partosa

Khiemnick Bialen

Management Team:

Roy C. Tuballa, EMD., JD., CESO VI

Jay S. Montealto, CESO VI

Norma T. Francisco, DM

Mildred D. Dayao, Ed.D.

Valeriafides G. Corteza, PhD

Aida Coyme, Ed. D.

Printed in the Philippines

Department of Education Region IX – Zamboanga Peninsula

Office Address: Pres. Corazon C. Aquino Regional Government

Center, Balintawak, Pagadian City, Zamboanga del

Sur Province 7016

Telefax: (062) 215-3753, 215-3751, 991-1907, 215-3789

E-mail Address: region9@deped.gov.ph



What I Need to Know

Everyone follows a series of activities in their life. From the moment we wake up until the time we sleep at night, we have an order of things to do. It somehow makes our way of life more comfortable and faster.

In this module, you are expected to;

a. Distinguish text types according to purpose and features: Time order



What I Know

Directions: Read the selection, then rearrange the following events to make the story right by writing numbers 1 to 6 on the space. Write your answers on a separate sheet of paper.

One morning, Pretty Little Hen was walking in the garden. It saw a shining, delicious grain on the lane. It picked the grain and ate it up.

Suddenly, Pretty Little Hen heard a sound, when it looked up, it saw Mr. Hawk up the mango tree. Cupid's dart suddenly pierced Mr. Hawk. It fell in love with the Pretty Hen.

Mr. Hawk came back the next day, bringing an engagement ring for the Pretty Hen. The hen wore the ring around her neck to show the world their love. Then from behind the bushes, Mr. Cock appeared and crowed. It shouted at the hen loudly, "You must not wear any ring from any other creature. Throw that away!" Reluctantly, Pretty Hen threw the ring away.

After a while, Mr. Hawk appeared and saw the hen without the ring on its neck. "Where is the ring?" it asked. "A snake frightened me, and I dropped the ring when I ran away," said the Pretty Hen.

Mr. Hawk did not believe the hen and was angry. "Because you made a fool of me, you shall always scratch the ground to search for my ring. I will always eat every chick that I see".

From then on, the hen has always scratched the ground, and when the hawk flies overhead, Mother Hen would frightfully call her chicks for Mr. Hawk to eat them.

 _Mr. Hawk saw Pretty Little Hen's neck without the ring.
 The chicks would never be safe with the hawk.
 _Mr. Hawk fell in love with Pretty Little Hen.
 _Mr. Hawk got angry and punished the hen for keeping scratching the ground in search
of the ring.
 Mr. Hawk gave Pretty Little Hen a ring to show its love.
Mr. Cock got angry at Pretty Little Hen, so it threw the ring away.

1 TEXT TYPES ACCORDING TO PURPOSE AND FEATURES: TIME ORDER

Some paragraphs/texts are developed through logical order-time or chronological order and a sequence of importance.


- -In time/chronological order, the sentences are arranged in which the events they described happened. This text is called a **recount**. Transition/signal words used are first, next, then, finally.
- -In sequence-of-importance, the ideas are built from the least important detail to the most important detail or vice versa. This is called a **sequence**.
- -A **process** or how-to-text gives explanations or directions. Each sentence tells the next step in carrying out a process or getting from one place to another. Signal words used to show the order of steps are first, second, third, before, after, and while.



What's In

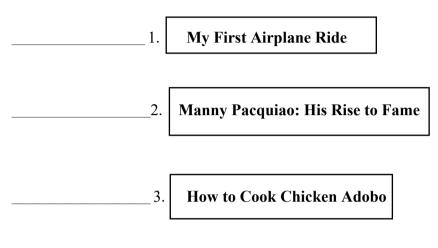
Directions: Read the selection and write on the piano's keys, the percussion family members, on separate sheet of paper.

The group of instruments that produces sound by striking, shaking, or scraping belongs to the percussion family. Drums, cymbals, xylophone, castanets, tambourines, triangles, and pianos are all percussion family members. The bass drum is the biggest of all drums. The kettledrums are those drums that are carried in pairs. The piano, which is not usually a part of the orchestra, is sometimes played by a soloist. The drum is probably the oldest instrument in the world. It is played by many primitive tribes all over.





Directions: Below are topics of text types that show time order. Write *Recount*, *Process*, or *Sequence* on the space. Use a separate sheet of paper for your answers.





What Is It

The **time order** text type gives the reader ideas and information about the series of events that happen in one's life or things we do every day.

These are the three kinds of how the details are arranged in order:

- 1. **Process** -is a text that gives explanations or directions on how to do certain things/activities.
- 2. **Recount-** this text tells events/experiences in one's life that happened in the past.
- 3. **Sequence-** the ideas in this text are arranged from the least important detail to the most important detail or vice versa.



A. Plug in the blender.

Activity 1:

Directions: Read the recipe and write the letter of the correct answer to each question on a separate sheet of paper.

How to Make Milkshake in a Blender

B. Put 3 cups of milk and 6 tablespoon of ice cream into the blender.					
C. Put the top of the blend	ler.				
D. Push the button market	d "blend" and mix for 2	2 minutes.			
E. Push the button "off".					
F. Unplug the blender.					
1) What is the first thing yo	ou do when using a bler	ider?			
A. Push the button r	narked "blend."	B. Put milk in the bl	ender.		
C. Put the top of the	blender.	D. Plug in the blende	D. Plug in the blender.		
2) How many steps are give	en in the instructions?				
A. 3 steps	B. 5 steps	C. 6 steps	D. 8 steps		
3) If you forgot to do step 3	, what might happen?				
A. The milk and ice	cream would splatter a	ll over the room.			
B. The blender wou	B. The blender would not work because it is not plugged in.				
C. The blender wou	ld break.				
D. The tablespoon v	vould break.				
4) How long does it take fo	r the milk and ice crear	n to blend?			
A. 3 minutes	B. 2 minutes	C.4 minutes	D. 5 minutes		

Activity 2:

Directions: Circle the words in the puzzle that refers to the following. Write your answer on the space. Use another sheet of paper for your answers.

A	R	R	A	N	G	Е	Е	N	G
L	S	Н	G	R	A	D	Е	S	R
L	О	Е	Е	U	P	P	Е	R	A
Ι	Α	S	Q	I	U	I	D	Е	В
S	K	I	L	U	L	Е	T	S	A
W	P	R	О	С	Е	S	S	В	L
Е	L	Е	V	Α	T	N	Е	С	A
L	Е	A	T	N	U	О	С	Е	R
M	A	T	Е	R	I	A	L	Е	D

1) This is another word for how-to-text which gives explanations or directions in doing something.
2) The ideas in this text type are arranged from the least important to the most
 important details or vice versa.
3) This text type has sentences arranged in order the past events happened in
one's life.

Activity 3:

Directions: Read the selection and shade the circle that refers to the text type it shows on a separate sheet of paper.

1) Emmanuel was a boy of contentment-in what he had and did. First, he never asked his parents to provide him the things and comfort like what his classrates enjoyed. Next, he	O Process
and comfort like what his classmates enjoyed. Next, he refrained from comparing his family status with his classmates. He believed that blessings come in varied ways. Most importantly, Emmanuel found his studies to be a	Sequence
challenge where he could concentrate his time and effort to excel.	Recount
2) Allan was looking through the thick book for an amusing story. He wanted to use one in his speech. "This is my first public speech. Huh! I am quite nervous." He knew an amusing story would help him feel less afraid and would hold the audience's attention. "I don't want my audience to be bored. I want to start with something funny. At last, Allan found the perfect story. "Ha! Ha! Ha!" He laughed out when he read it.	Process Sequence Recount

3) Boiling is the safest way to purify cloudy water. You will	
need a boiling pot, fire, salt, a coffee filter or cloth, charcoal,	Process
and cotton; first, pre-filter the murky water with a coffee filter	
or folded cloth. Then boil the filtered water. Add a small	
amount of salt to improve the taste of the water as it is boiling.	Sequence
If you are above 2000 feet altitude, boil for three minutes.	
Next, let the water cool. Meanwhile, make cotton and charcoal	
filters by crushing the charcoal and putting it in the cotton	() Recount
trap. This will remove impurities and still some bad taste from	
the boiled water. Finally, filter the boiled water through the	
cotton trap.	

Activity 4

Directions: Read the following and use a separate sheet of paper to arrange the events in the order they appear in the selection by writing letters A, B, C, D on the space.

Kite flying is a lot of fun. You not only enjoy flying a kite which you have made but you also feel as free as the kite flying up above. As your kite flies higher, you get the feeling of power as if you were conquering the world. When there are other kites flying, it is exciting to have a dogfight, as if you were a pilot trying to fight an enemy plane attacking you.

It is exciting to have a dogfight when other kites are flying.
Kite flying is a lot of fun.
You get the feeling of power as your kite flies higher.
You feel as free as the kite flying above you.



What I Have Learned

Directions: Complete the sentences by choosing from the words inside the box. Write your answer on a separate sheet of paper.

recount	sequence	time	process
Most of the texts	s we read are written in a logic	al or ord	ler. This text type
has three kinds. The	shows the narra	tion of events in the ord	er they happened
in one's life. The how-t	o-text is another word for	that give	s explanations or
directions in doing som	ething. Meanwhile, the ideas	in t	ext type are built
from the most importan	t to the least important details	or vice versa.	



We do certain activities from the time we wake up until the time we sleep. Complete the chart by writing the time and the actions you do in one day on a separate sheet of paper.

Activities



Assessment

Directions: Read the text and write the letter of your answer on a separate sheet of paper.

- 1. Which of the following is an example of recount text type?
 - A. How to Make Pineapple Jam

B. My First Day in School

C. COVID 19 Vaccination

D. Cinderella

- 2. In baking, we follow a recipe and directions to produce a mouthwatering cake. What time order text type does this show?
 - A. Recount

C. Process

B. Sequence

D. Discussion

Digestion begins when the food enters the mouth. After the mouth chews and swallows the food, it goes to the throat and then to esophagus. Through a series of contractions called peristalsis, the esophagus delivers the food to the stomach which acts as the storage tank. The hydrochloric acid and digestive enzymes mix with the food which break it down to smaller molecules. Then, the food enters the small intestine where in the 90% of the food nutrients have been extracted and absorbed by the body. Finally, the remaining goes to the large intestines as waste product and is excreted from the body as a solid matter.

3. What kind of text type is the selection above?

A. Sequence

B. Process

C. Recount

D. Persuasion

Recipe for a Special Mashed Potato

- 4.
- a. Peel and cook sweet potato.
- b. Drain them.
- c. Mash in a mixing bowl.
- d. Cook butter, green onions in a pan.
- e. Mix in pan and cook for one minute.

This text is an example of

A. Sequence

B. Recount

C. Explanation

D. Process

- 5. All of the following are examples of recount text type. Which one is NOT?
 - A. I Survived the Five-Day Camp in the Forest
 - B. The Layers of the Earth's Atmosphere
 - C. Dolphins save Palawan Fisherman
 - D. Manny Pacquiao: From Rags to Riches



Additional Activities

Directions: Below is a recipe for doing smoked fish (tinapa). Use a separate sheet of paper to arrange the steps in preserving smoked fish by writing numbers 1 to 7 on the space.

Raw Materials:

tamban/galunggong salt

sugar

salitre

Same

pepper bay leaves **Utensils:**

kitchen knife smoking trays

tin cans

Procedures:

Cut the fish along the back just above the backbone to slit open leaving the belly solid and remove all internal organs and blood. Wash the fish well and soak for 30 minutes in solution of one-half cup salt and four cups water. Cook fish in boiling solution of one-half cup water, two tbsp. sugar, one-fourth tbsp. salitre, crushed black pepper and crushed bay leaves.

Arrange fish in smoking trays and drain for 10 minutes. Partially dry in cool, shady place for about three hours before smoking. Smoke fish in tin cans using sawdust for one to two hours until golden brown.

Arrange fish in smoking trays and drain for 10 minutes
Cut the fish along the back.

 Wash the fish well and soak for 30 minutes in a solution of one-half cup salt and four cups water.
 Remove all internal organs and blood.
 Smoke fish in tin cans for 1 to 2 hours until brown.
 Dry fish in a cool, shady place for about three hours before smoking.
 Cook fish in boiling solution of one-half cup water, 2 tbsp. salt, 1 tbsp. sugar, one-fourth tbsp. salitre, crushed black pepper, and bay leaves.



won I Ish W 4 6 6 6 6 6 6 6 6 6 6 6 6 6 6 6 6 6 6	Mhat's In 1. drums 2. cymbals 3. xylophone 4. castanets 6. triangles 5. triangles 7. pianos	What's New 1. Recount 2. Sequence 3. Process
3. Recount Activity 3 1. Sequence 2. Recount 3. Process Activity 4 D Activity 4 C D	What I Have Learned I. Order 2. Recount 3. Process 4. Sequence	What I Can Do Answers may vary.
What' More Activity 1 1. D 2. C 3. A 4. B Activity 2 1. Process 1. Process	Assessment 4. B 5. C 6. A 7. D 8. B	Additional Activities \[\frac{2}{\frac{\frac{2}{\frac{2}{\frac{7}{\frac{2}{\frac{6}{\frac{7}{\frac{7}{\frac{6}{\frac{7}{\frac{2}{\frac{6}{\frac{1}{\frac{6}{\frac{1}{\frac{6}{\frac{1}{\frac{2}{\frac{6}{\frac{1}{\frac{6}{\frac{1}{\frac{1}{\frac{6}{\frac{1}{\fint}}{\frac{1}{\frac{1}{\frac{1}{\frac{1}{\fint}}}}}{\frac{1}{\frac{1}{\frac{1}{\fint}}}}}}}}}}}}}}}}}}}}}}}}}}}}}}}}}}}}

References

Rebecca de Lemmos-Mendoza, Ed.D., Essential English 5, Quezon City, Rex Bookstore, 2017, 304

Kristine Erika C. Castillo and Evelyn B. Angeles, Joy in Learning English 5, Davao City, Vibal Group, Inc., 2016, 282-293

Regina C. Buenaventura and Dorina G. Pineda, Better Living Through HELE 5, Manila, St. Augustine Publications, Inc., 2005,104-105, 112

Evelyn B. Angeles, Alicia R. Bambico and Purificacion C. Balingit, English for All Times 5, Quezon City, JTW Corporation, 1999, 158

Development Team

Writer: Ellaine E. Laurente

Malagutay Elementary School

Zamboanga City

Editor: Arlene M. Tan

Reviewer: Valeriafides G. Corteza, PhD

Layout Artists: Jufe C. Partosa

Khiemnick A. Bialen

Management Team:

Roy C. Tuballa, EMD., JD., CESO VI

Jay S. Montealto, CESO VI Norma T. Francisco, DM Mildred D. Dayao, Ed.D. Valeriafides G. Corteza,PhD

Aida Coyme, Ed. D.